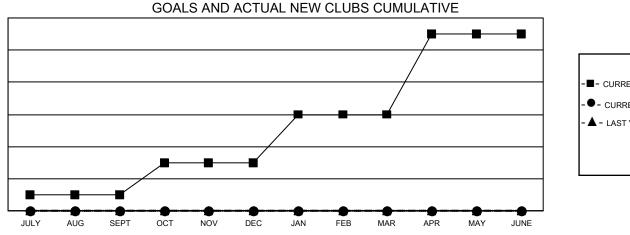


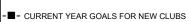
## GAT MONTHLY MEMBERSHIP PROGRESS REPORT Results as of: 11/30/2022

Multiple District 110

LOCATION: NETHERLANDS

| Clubs        |               |             |               | Members               |                           |                         |  |  |
|--------------|---------------|-------------|---------------|-----------------------|---------------------------|-------------------------|--|--|
|              | RESULTS FO    | R 2022-2023 |               | RESULTS FOR 2022-2023 |                           |                         |  |  |
| QUARTER      | NEW CLUB GOAL | NEW CLUBS   | DROPPED CLUBS | QUARTER               | MEMBER GROWTH NET<br>GOAL | MEMBER GROWTH<br>ACTUAL | DROPPED<br>MEMBERS ACTUAL<br>(including transfers) |  |
| JULY/AUG/SEP | т 1           | 0           | 3             | JULY/AUG/SE           | PT 20                     | 95                      | 100  |  |
| OCT/NOV/DEC  | 2             | 0           | 1             | OCT/NOV/DE            | C 40                      | 122                     | 74   |  |
| JAN/FEB/MAR  | 3             | 0           | 0             | JAN/FEB/MAF           | 35                        | 0                       | 0  |  |
| APR/MAY/JUNE | 5             | 0           | 0             | APR/MAY/JUN           | IE 70                     | 0                       | 0  |  |

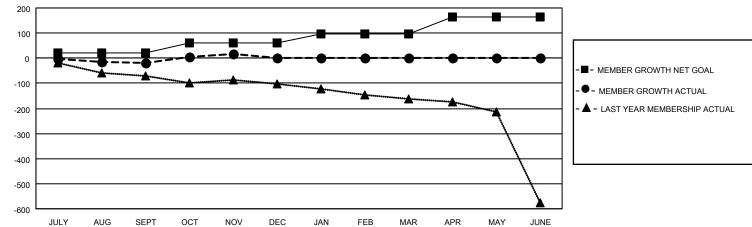




CURRENT YEAR ACTUAL NEW CLUBS

▲ - LAST YEAR ACTUAL NEW CLUBS

GOALS AND ACTUAL MEMBERS CUMULATIVE



|     | 120 CLUBS OF 434 ADDED 1 OR | GENDER DISTRIBUTION                         |  |  |
|-----|-----------------------------|---|--|--|
|     | MORE NEW MEMBERS            | MALE  | 8,542 (84.60%)   |  |
|     |                             | FEMALE                                      | 1,554 (15.39%)   |  |
|     |                             | NON BINARY                                  | 0 (0.00%)  |  |
| 24  |                             | PREFER NOT TO ANSWER                        | 1 (0.01%)  |  |
| 1   |                             |   | 10   |  |
| 149 | CLICK HERE FOR CUMULATIVE   | TOTAL FAMILY UNIT MEMBERS                   | 10   |  |
| 174 | MEMBERSHIP DATA             | FAMILY MEMBERS PAYING HAL<br>DUES           | F 5  |  |
|     | 1<br>149                    | 24<br>1<br>149<br>CLICK HERE FOR CUMULATIVE | MORE NEW MEMBERS MALE   MORE NEW MEMBERS MALE   FEMALE NON BINARY   24 PREFER NOT TO ANSWER   1 TOTAL FAMILY UNIT MEMBERS   149 CLICK HERE FOR CUMULATIVE   174 FAMILY MEMBERS PAYING HALI |  |